Supplement of Atmos. Chem. Phys., 18, 11277–11287, 2018 https://doi.org/10.5194/acp-18-11277-2018-supplement © Author(s) 2018. This work is distributed under the Creative Commons Attribution 4.0 License.





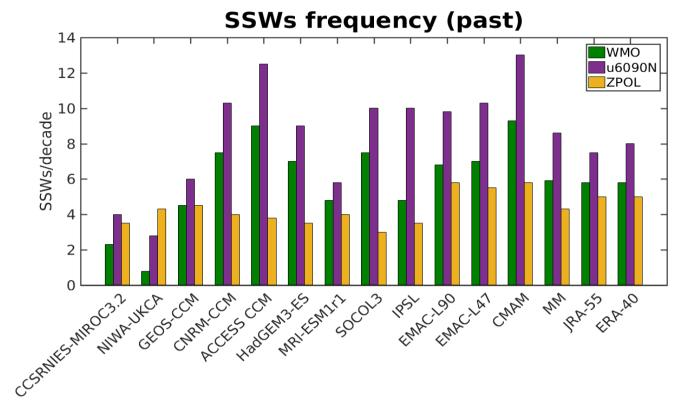
## Supplement of

## No robust evidence of future changes in major stratospheric sudden warmings: a multi-model assessment from CCMI

Blanca Ayarzagüena et al.

Correspondence to: Blanca Ayarzagüena (bayarzag@ucm.es)

The copyright of individual parts of the supplement might differ from the CC BY 4.0 License.



5 Figure S1. Mean frequency of stratospheric sudden warmings per decade identified with the WMO (green), u6090N (purple) and ZPOL (yellow) criteria in all models, the multimodel mean (MM), JRA-55 and ERA-40 in the past period.

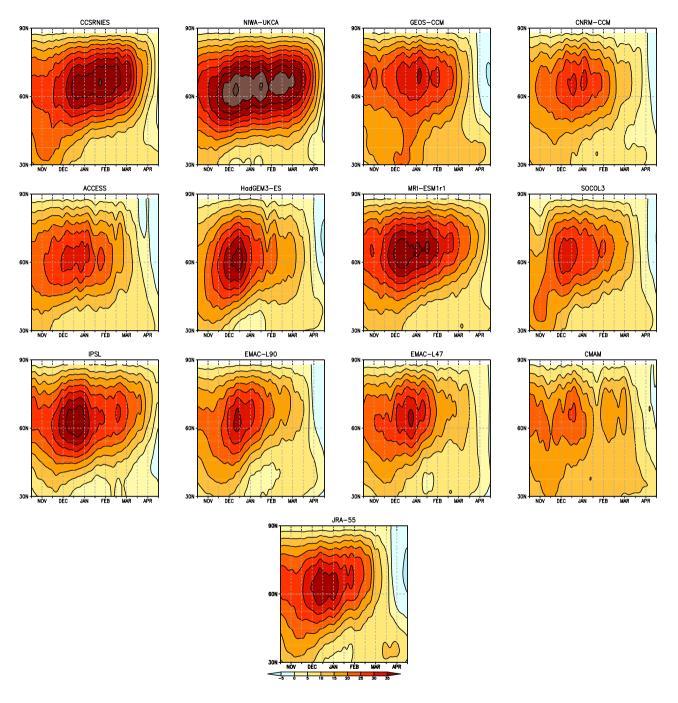


Figure S2. Climatology of 5-day running mean of zonal mean zonal wind at 10 hPa in the past period (1960/61-1999/2000). Shading interval:  $5 \text{ m s}^{-1}$ .

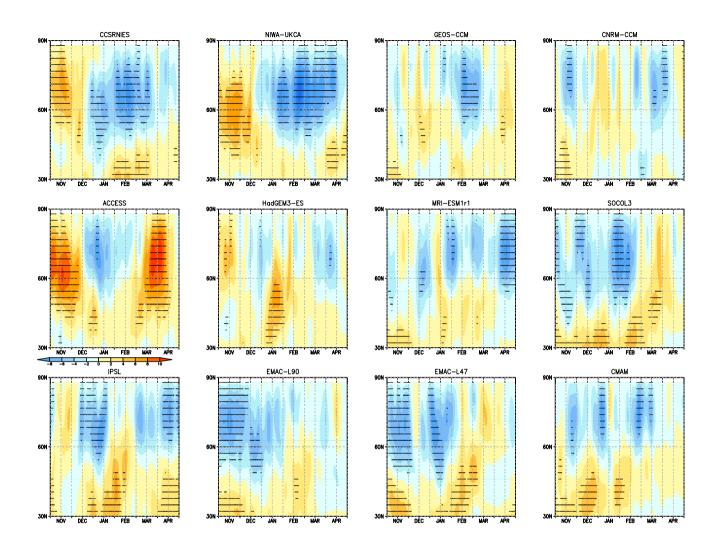


Figure S3. Future-minus-past differences in the climatology of 5-day running mean of zonal mean zonal wind at 10hPa. Shading interval:  $2 \text{ m s}^{-1}$ . Dots indicate statistically significant differences at a 95% confidence level.

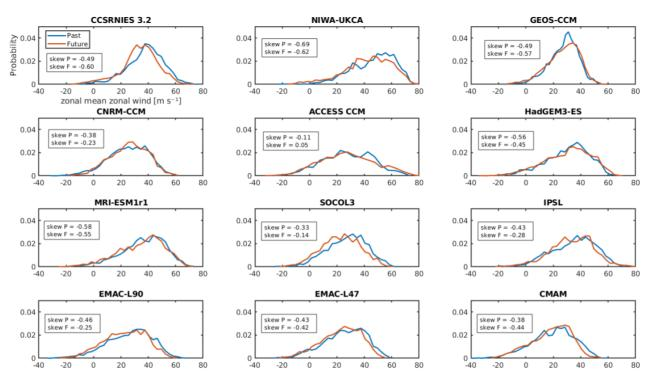


Figure S4. Normalised histograms of daily zonal mean zonal wind at 60°N and 10hPa in December, January and February in the past (blue line) and future (orange line) for each CCMI model. The skewness of the distribution in each time period is indicated in the text boxes.